
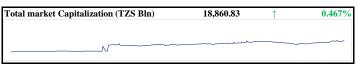


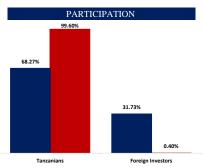
DAILY MARKET REPORT ~ DAR ES SALAAM STOCK EXCHANGE 6-Feb-25

National Investment Com









■ Purchase ■ Sales

AFRIPRISE	215	-2.27%	-2.27%	0.00%

620

+1.64%

-6.06%

-3.13%

MOVERS	TICKER	PRICE (TZS)	VOLUME	TURNOVER (TZS)	% YTD
CRDB Bank Plc	CRDB	700	1,203,271	837.6 Mln	4.48%
NMB Bank Plc	NMB	5,800	3,126	18 Mln	8.41%
National Investment Company Ltd	NICO	620	18,483	11.4 Mln	-3.13%
Tanzania Portland Cement Plc	TPCC	3,760	1,449	5.8 Mln	4.44%
AFRIPRISE	AFRIPRISE	215	16,502	3.6 Mln	0.00%

MARKET INDICES	Point	Change (Pts)	%	1M	YTD
DSEI	2,258.61	+10.49	0.467%	+1.79%	5.56%
TSI	4,744.82	-0.04	-0.001%	+0.03%	2.73%
Industrial and Allied	5,075.73	0.00	0.000%	+0.11%	0.61%
Banking & Investment	6,161.44	-0.14	-0.002%	-0.05%	6.53%
Commercial services	2,134.27	0.00	0.000%	0.00%	-0.20%

FIXED INCOME MARKET

Transaction Value (TZS Bln)	4.3387	Deals	10
Face Value (TZS Bln)	4.1094		

Issuer	Coupon	Term	Deals	Face value	Turnover	Av.Price	Av.YTM
Government	15.95%	25	2	1.1000	1.1858	108.23%	14.67%
Government	15.75%	25	5	2.7047	2.8421	105.01%	14.99%
Government	15.49%	20	3	0.3047	0.3107	101.33%	15.26%